## MT Snappy Push-to-Close Panel Latch



The Snappy is a simple, efficient slam latch for hatches. It offers a built-in self-correcting feature that keeps the latch functioning properly, even if the deadbolt is forced out of its normal position.

- All non-corrosive material
- Over-centre latching for vibration resistance
- Self adjusting pawl misalignment

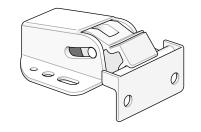
## **Option:**

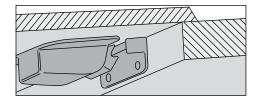
Available in white or brown nylon

Imperial

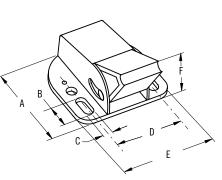
Nominal

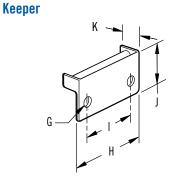
Decimal

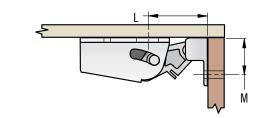




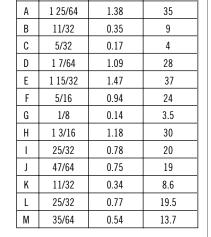
Catch







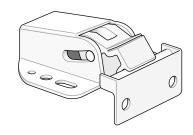
## **Operation**



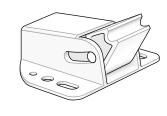
Colour	Part Number
White	MT-01-10-7
Brown	MT-01-10-3

INFO CLIC Closed

Metric



Open





B

www.southco.com/MT